

2017

→FLAMINIA.

X13055

Single lever basin mixer (stop&go drain EXCLUDED)

Complements: stainless stell stop&go drain (PLX)

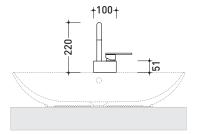
Package dim.

Weight 1,9 kg

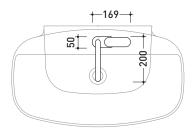
Pz. Pallet n° -



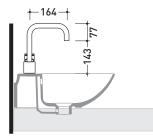
CE



vista frontale / frontal view



vista zenitale / zenital view



vista laterale / lateral view

sizes in mm

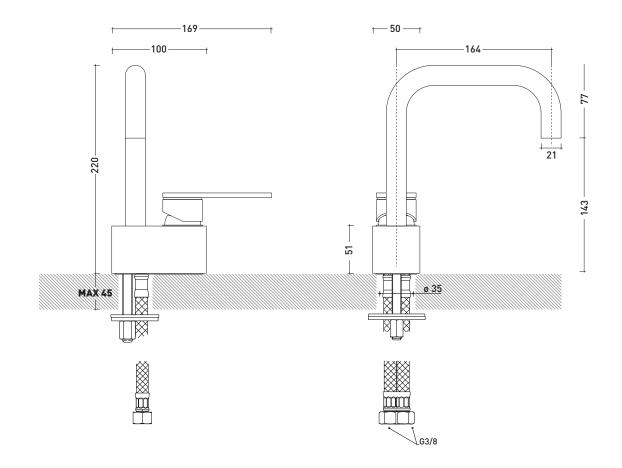














2017

→FLAMINIA.

X14070

Single-lever bidet mixer (stop&go drain EXCLUDED)

Complements: stainless stell stop&go drain (PLX)

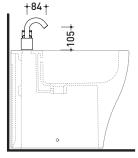
Package dim.

Weight 1,5 kg

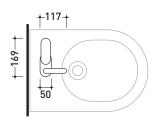
Pz. Pallet n° -



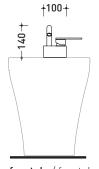
CE



vista laterale / lateral view



vista zenitale / zenital view



vista frontale / frontal view

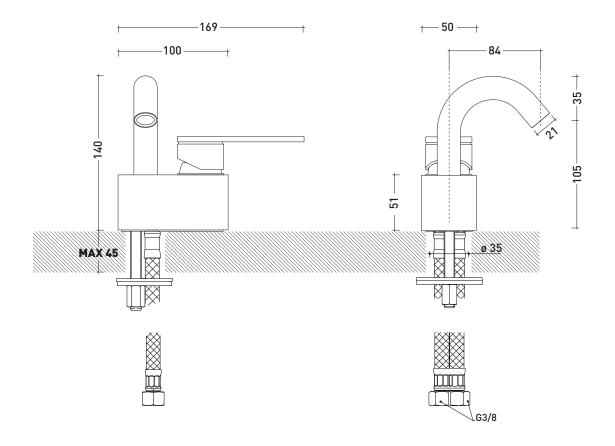
sizes in mm







art. X14070





2017

→FLAMINIA.

X13059

Concealed single-lever basin mixer (stop&go drain EXCLUDED)

Complements: stainless stell stop&go drain (PLX)

Package dim.

Weight 1,8 kg

Pz. Pallet n° -





vista zenitale / zenital view



vista frontale / frontal view



vista laterale / lateral view

sizes in mm

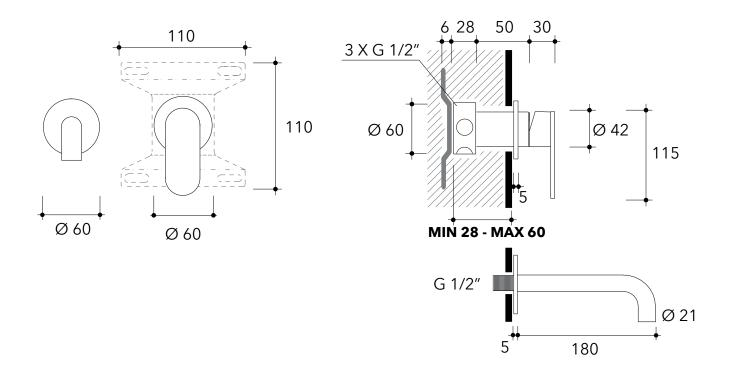














→FLAMINIA.

design FLAMINIA DESIGN TEAM

X12562


Wall spout

Complements:

Package dim.

Weight 0,6 kg

Pz. Pallet n° -



CE



60 + ⁺*LL*+ ↓ ↓ ↓ 21



vista zenitale / zenital view

vista frontale / frontal view

vista laterale / lateral view

sizes in mm

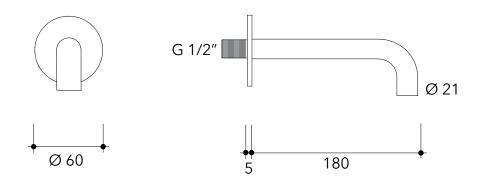














SIFLX

Stainless steel basin siphon

Complements:

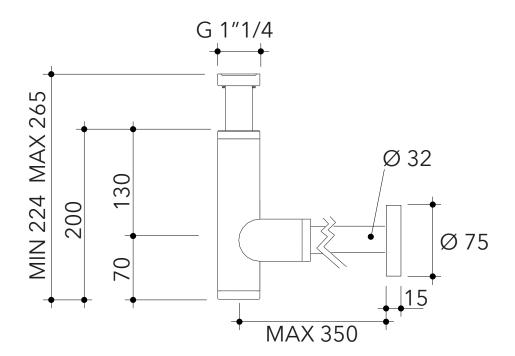
Package dim.

Weight 1,5 kg

Pz. Pallet n° -



CE



sizes in mm







2017

→FLAMINIA.

PLX

Stainless steel stop&go drain 1" 1/4

Complements:

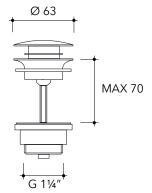
Package dim.

Weight 0,4 kg

Pz. Pallet n° -



CE



sizes in mm







X12560

Concealed single-lever mixer

Complements: wall mounted shower head Ø 200 mm (X12084) wall mounted shower head Ø 300 mm (X13084)

Package dim.

Weight 1,4 kg

Pz. Pallet n° -



→FLAMINIA.

CE



vista zenitale / zenital view

112⁺ **00**⁺ **112**⁺ **00**⁺

vista frontale / frontal view



vista laterale / lateral view

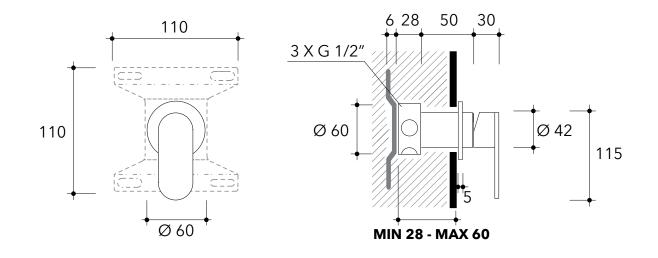
sizes in mm













Pz. Pallet n° -

→FLAMINIA.


X12081

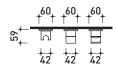
Shower set: concealed single-lever mixer, inverter and hand showerhand with support

Complements: wall mounted shower head Ø 200 mm (X12084) wall mounted shower head Ø 300 mm (X13084)

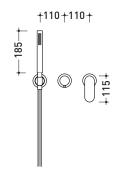
Package dim.

Weight 4,5 kg





vista zenitale / zenital view



vista frontale / frontal view

sizes in mm

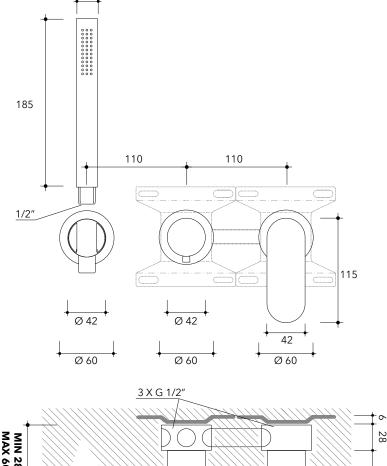




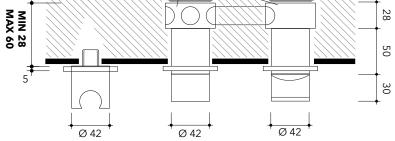


→FLAMINIA.





Ø 23





2017

→FLAMINIA.

X12084

Wall mounted shower head (Ø 200 mm) with arm

Complements: concealed single lever mixer (X12560) concealed shower set (X12081)

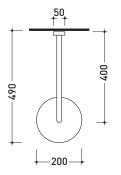
Package dim.

Weight 2 kg

Pz. Pallet n° -



CE



vista zenitale / zenital view



vista frontale / frontal view

vista laterale / lateral view

sizes in mm

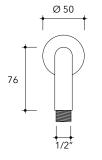





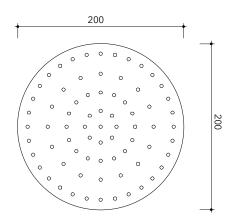


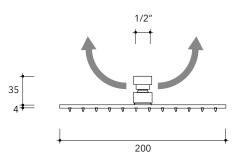
art. X12084













X13084

Package dim.

design **FLAMINIA DESIGN TEAM**

Wall mounted shower head (Ø 300 mm) with arm

Weight 3 kg

Complements: concealed single lever mixer (X12560) concealed shower set (X12081)

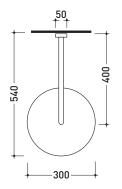
2017

Pz. Pallet n° -

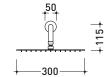
→FLAMINIA.

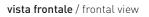


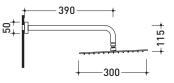
CE



vista zenitale / zenital view







vista laterale / lateral view

sizes in mm

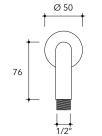


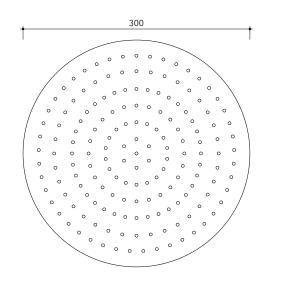


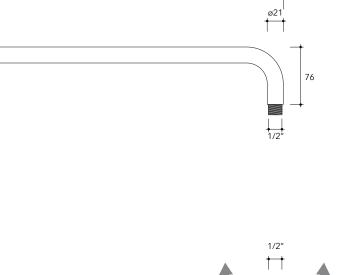


art. X13084





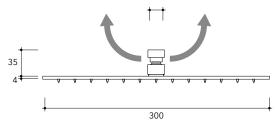




400

15

300





2017

Pz. Pallet n° -

X12570

Bath set: concealed single-lever mixer, inverter, spout and hand showerhand with support

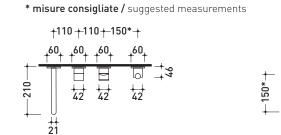
Complements:

Package dim.

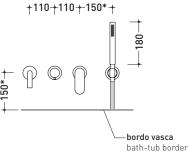
Weight 5 kg



FLAMINIA.



vista zenitale / zenital view



vista frontale / frontal view

sizes in mm





→FLAMINIA.

art. X12570

