# Flag go**clean**®

# FLAMINIA.

#### design ALESSIO PINTO

#### **FG118G**

Wall hung wc with goclean<sup>®</sup> system (fixing kit art. 9008 included)

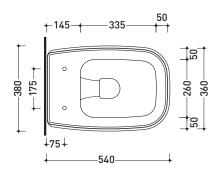
Complements: Soft-closing thermosetting wrapping seat&cover (FGCW03 - FGCW030R) Line accessories: TWO - HOOP - NOKÉ - FOLD

Technical accessories:	Universal fixing brac	cket for wall hung wc/	<b>bidet</b> (41/P)
Package dim.	cm	Weight 20,5 kg	Pz. Pallet n° 15

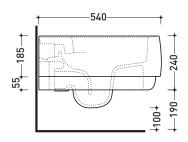


**CE** UNI EN 997

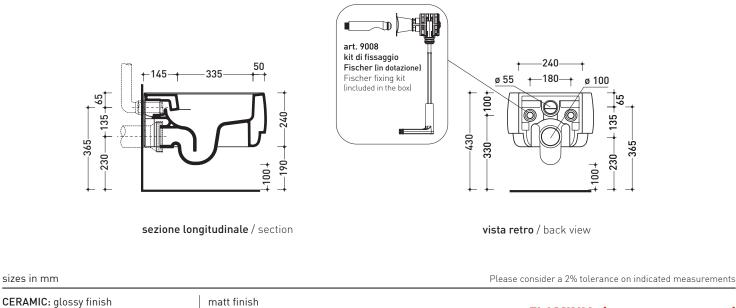
Dop-No997



vista zenitale / zenital view



vista laterale / lateral view



2019

#### **FLAMINIA** does not recommend combining this toilet model with rapid-flow/flushometer systems or traditional high tanks

sizes in mm

http://www.ceramicaflaminia.it/en/products/345-flag ©ceramicaflaminiaspa - All rights reserved. Unauthorized copying, publication, reproduction as well as partial reproduction are prohibited





#### **FG218**

Wall hung single-hole bidet (fixing kit art. 9008 included) •WITH OVERFLOW •WITHOUT TAP HOLE OM DEMAND

Complements:	Line taps bidet: ONE - NOKÉ - SI - FOLD - X1 Line accessories: TWO - HOOP - NOKÉ - FOLD
Technical accessories:	Universal fixing bracket for wall hung wc/bidet (41/P) Short chrome siphon for bidet (SIFB/CR) Stop & Go drain (PLSG) CERAMIC Stop & Go drain (PLCE) Two piece set chrome tap filters (RF026)

Package dim. **cm** 

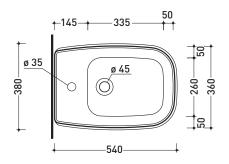
Weight **19 kg** 

Pz. Pallet n° **15** 

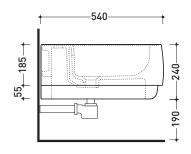
2019



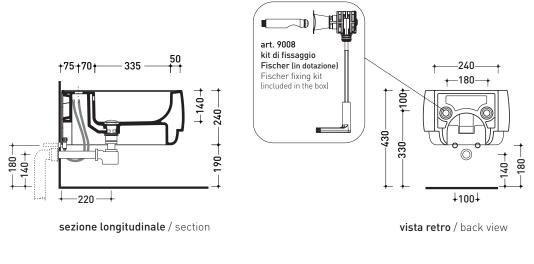
CE UNI EN 14528 - CL20 Dop-No14528



vista zenitale / zenital view



vista laterale / lateral view



sizes in mm



Please consider a 2% tolerance on indicated measurements

http://www.ceramicaflaminia.it/en/products/345-flag



# +FLAMINIA.

2019

Pz. Pallet n° -

#### FGCW03

Soft-closing thermosetting wrapping seat & cover with <u>CHROME QUICK-RELEASE HINGES</u>

#### FGCW030R

Soft-closing thermosetting wrapping seat & cover with <u>GOLD QUICK-RELEASE HINGES</u>

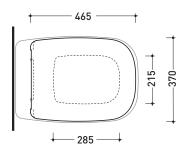
Complements: Flag wall hung wc goclean (FG118G)

Package dim. **cm** 

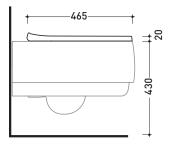
Weight 3,2 kg



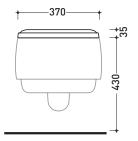
CE



vista zenitale / zenital view



vista laterale / lateral view



vista frontale / frontal view

sizes in mm



http://www.ceramicaflaminia.it/en/products/345-flag ©ceramicaflaminiaspa - All rights reserved. Unauthorized copying, publication, reproduction as well as partial reproduction are prohibited

argilla





### →FLAMINIA.

### FG64L Flag 64

Countertop - wall hung basin 64 cm with tap ledge

•WITH OVERFLOW •ARRANGED FOR THREE HOLES TAP

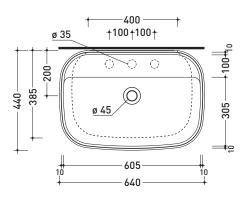
Forty6 shelf (F65058)	
Filo 75 structure (FI75SV - FI75SC)	
Furniture BOX - depth. 50	
Line taps basin: ONE - NOKÉ - SI - FOLD - X1	
Line accessories: TWO - HOOP - NOKÉ - FOLD	

Technical	Chrome siphon (SIFL/CR) - Telescopic chrome siphon (SIFL066)
accessories:	Stop & Go drain (PLSG)
	CERAMIC Stop & Go drain (PLCE)
	Two piece set chrome tap filters (RF026)

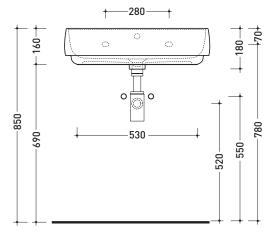
Package dim.

Weight 17 kg Pz. Pallet n° 12

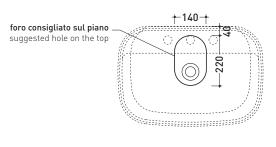




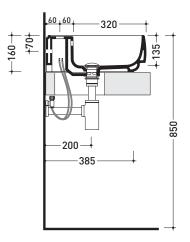
vista zenitale / zenital view



vista frontale / frontal view



vista zenitale / zenital view



sezione longitudinale / section

http://www.ceramicaflaminia.it/en/products/345-flag





### →FLAMINIA.

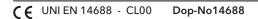
# FG40A Flag 40

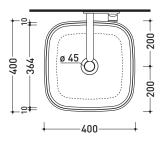
Countertop basin 40 cm •WITHOUT OVERFLOW •WITHOUT TAP LEDGE

Complements:	Forty6 shelf (F6PS65)
	Filo 60 / 75 structure (FI60SV - FI75SV - FI75SC)
	Furniture BOX - depth. 37
	Furniture BOX - depth. 50
	Line taps basin: ONE - NOKÉ - SI - FOLD - X1
	Line accessories: TWO - HOOP - NOKÉ - FOLD

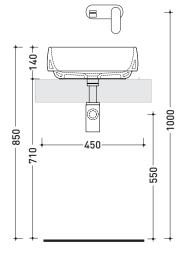
Technical accessories:	Chrome siphon (SIFL/CR) - Telescopic chrome siphon (SIFL066) Stop & Go drain (PLSG) CERAMIC Stop & Go drain (PLCE) CHROME waste with automatic integrated overflow (PLTPCE) Waste with automatic integrated overflow and CERAMIC cover (PLTPCR) Two piece set chrome tap filters (RF026)



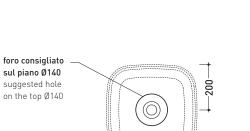




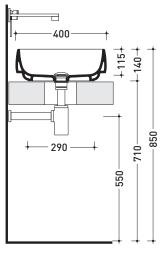
vista zenitale / zenital view



vista frontale / frontal view



vista zenitale / zenital view



sezione longitudinale / section

sizes in mm Please consider a 2% tolerance on indicated measurements

CERAMIC: glossy finish

matt finish

matt finish

milky white carbone lava grey argilla on the second of the secon

http://www.ceramicaflaminia.it/en/products/345-flag



# +FLAMINIA.

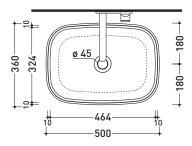
# FG50A Flag 50

Countertop basin 50 cm • WITHOUT OVERFLOW • WITHOUT TAP LEDGE

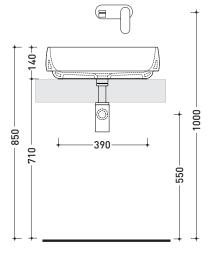
Complements:	Forty6 shelf (F6PS65) Filo 60 / 75 structure (FI60SV - FI75SV - FI75SC) Furniture BOX - depth. 37 Furniture BOX - depth. 50 Line taps basin: ONE - NOKÉ - SI - FOLD - X1 Line accessories: TWO - HOOP - NOKÉ - FOLD	
Technical accessories:	Chrome siphon (SIFL/CR) - Telescopic chrome siphon (SIFL066) Stop & Go drain (PLSG) CERAMIC Stop & Go drain (PLCE) CHROME waste with automatic integrated overflow (PLTPCE) Waste with automatic integrated overflow and CERAMIC cover (PLTPCR) Two piece set chrome tap filters (RF026)	
Package dim.	cm     Weight     15,3 kg     Pz. Pallet n°     18	



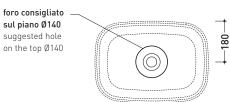
CE UNI EN 14688 - CL00 Dop-No14688



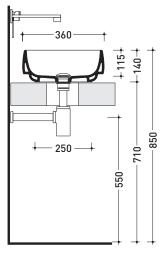
vista zenitale / zenital view



vista frontale / frontal view



vista zenitale / zenital view



sezione longitudinale / section

sizes in mm
Please consider a 2% tolerance on indicated measurements

CERAMIC: glossy finish

Matt finish

Ma

#### 



#### FG52C MonoFlag

#### Standing column-basin 54 cm

(floor fixing kit art. 9005 and siphon art. FMT/SIF included) •WITHOUT OVERFLOW •WITHOUT TAP LEDGE

Complements: Line taps basin free-standing: ONE - FOLD Line accessories: TWO - HOOP - NOKÉ - FOLD

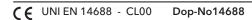
Technical	Stop & Go drain (PLSG)
accessories:	Ceramic Stop&Go drain (PLCE)
	CHROME waste with automatic integrated overflow (PLTPCE)
	Waste with automatic integrated overflow
	and CERAMIC cover (PLTPCR)

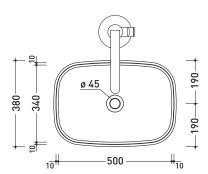
Package dim. cm

Weight 49 kg

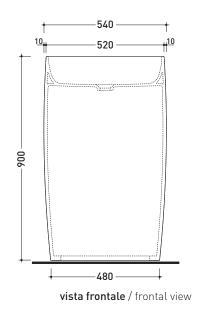
Pz. Pallet n° -

2019



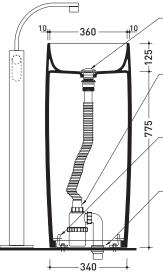


vista zenitale / zenital view





allaccio scarico tramite raccordo tecnico per lavabo in PP 40/50 mm con morsetto drainage connection: use a PP 40/50 mm connector for washbasin with holdfast



sezione longitudinale / section

– art. FMT/SIF gruppo sifone per lavabo 1"1/4- 40 mm (in dotazione)

piletta per lavabo stop & go 1" 1/4

stop&go drain for washbasin 1"1/4

(esclusa)

(not included)

siphon kit for washbasin 1"1/4-40 mm (included in the box)

- art. **9005 kit di fissaggio (in dotazione)** fixing kit (included in the box)

allaccio scarico tramite raccordo tecnico per lavabo in PP 40/50 mm con morsetto drainage connection: use a PP 40/50 mm connector for washbasin with holdfast

Please consider a 2% tolerance on indicated measurements



 CERAMIC: glossy finish
 matt finish

 Image: space with the space with

http://www.ceramicaflaminia.it/en/products/345-flag



### FG52P MonoFlag

Wall column-basin 54 cm (floor fixing kit art. 9005 included) •WITHOUT OVERFLOW •WITHOUT TAP LEDGE

Complements: Line wall-taps basin: ONE - NOKÈ - SI Line accessories: TWO - HOOP - NOKÈ - FOLD

 Technical
 Chrome siphon (SIFL/CR)

 accessories:
 Stop & Go drain (PLSG)

 Ceramic Stop&Go drain (PLCE)
 CHROME waste with automatic integrated overflow (PLTPCE)

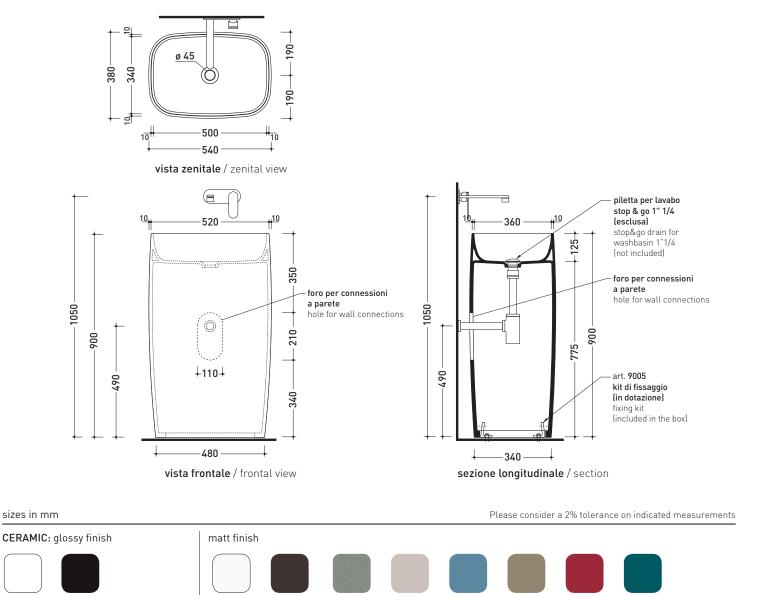
 Waste with automatic integrated overflow
 and CERAMIC cover (PLTPCR)

Package dim. cm

Weight 49 kg Pz. Pallet n° -

CE UNI EN 14688 - CL00 Dop-No14688





2019

http://www.ceramicaflaminia.it/en/products/345-flag

white

©ceramicaflaminiaspa - All rights reserved. Unauthorized copying, publication, reproduction as well as partial reproduction are prohibited

milky white

carbone

lava grey

argilla

nuvola

fango

rosso rubens

petrolio





# →FLAMINIA.

**FG52SPE** 

Reversible mirror 52x72 cm with transparent beveled edge and LED light

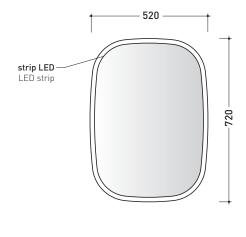
Package dim.

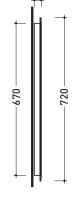
Weight **6 kg** 

Pz. Pallet n° -



CE





vista laterale / lateral view

vista frontale / frontal view

\_\_\_\_\_<sup>μ</sup>

vista zenitale / zenital view


sizes in mm

#### ELECTRICAL CHARACTERISTICS

- type of lamp: strip LED
- class: A
- Ip code: IP23
- rated power: 30 W







- type of lamp: strip LED - class: A

sizes in mm

- Ip code: IP23
- rated power: 30 W

**ELECTRICAL CHARACTERISTICS** 

http://www.ceramicaflaminia.it/en/products/345-flag ©ceramicaflaminiaspa - All rights reserved. Unauthorized copying, publication, reproduction as well as partial reproduction are prohibited

vista frontale / frontal view

vista zenitale / zenital view

<u></u>π

vista laterale / lateral view

